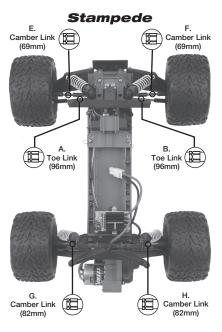
Covers Part #2336A, 2336X, 3139A, 3139X, 3737, 3737A, 3738, 3738A, 3741A, 3741X

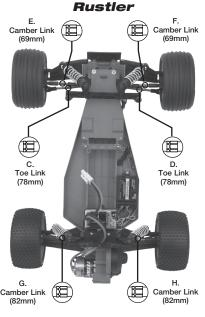


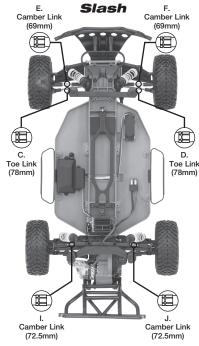
Visite la página TRAXXAS.com/manuals para descargar el instructiones en su idioma.

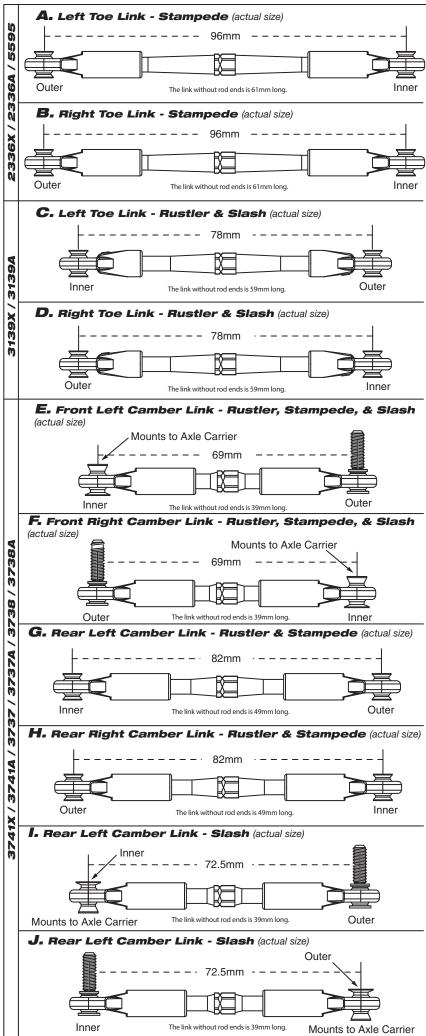
Auf TRAXXAS.com/manuals können Sie anleitung in Ihrer Sprache downloaden.

Turnbuckle Instructions











Left Hand Thread Indicators

All of the turnbuckles on the truck should be installed so the left hand thread indicators point to the same direction. This makes it easier to remember which way to turn the wrench to increase or decrease turnbuckle length (the direction is same at all four corners). Note that the groove in the hex indicates the side of the turnbuckle with the left-hand threads. For replacement rod ends, use part #5525 (sold separately).

